
# **Penthouse Plus LS Patio**

**Threshold Options** 







# **Contents**

Two Track	3
Two Track With Cill	4
Three Track	5
Three Track With Cill	6
Cill Options & Drainage Paths	7

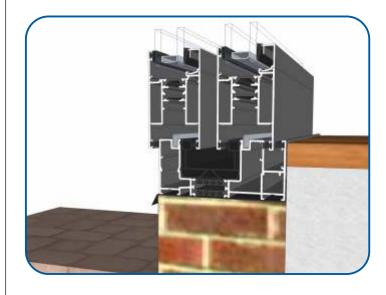
We reserve the right to make changes to the product specification as technical developments dictate, and without prior notice. Pictures shown are for illustrative purposes and are not binding in detail, colour or specification.

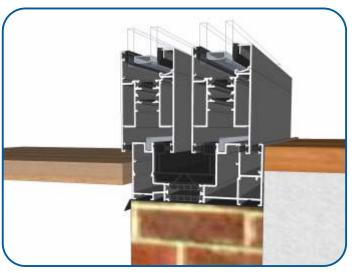
2

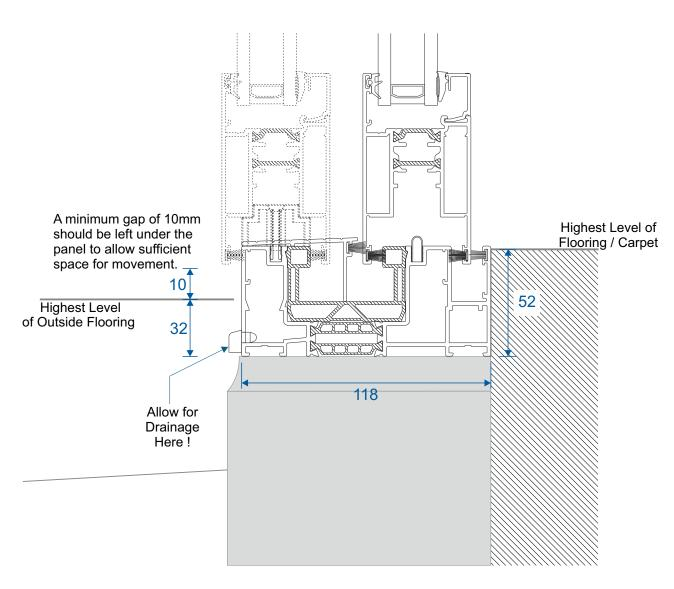
E.& O.E.

# **Two Track**

#### **No Cill**



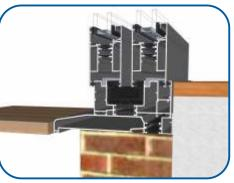




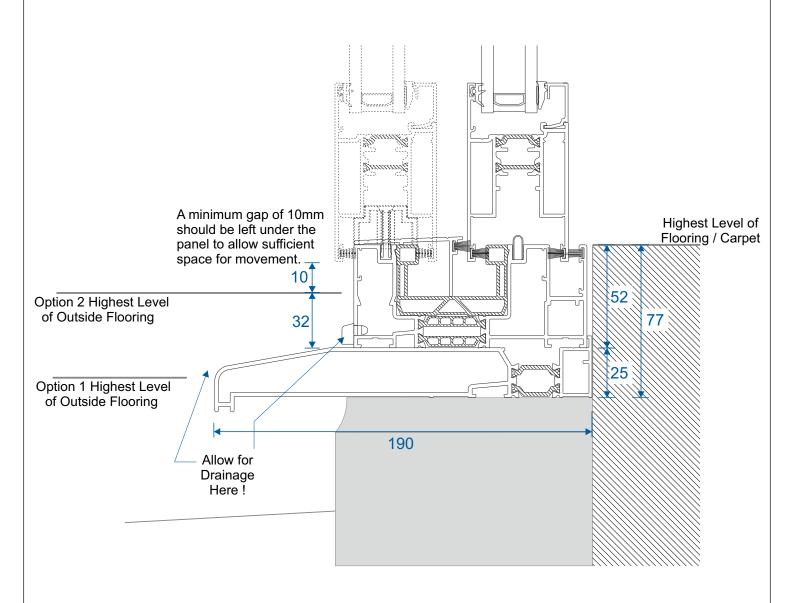
# **Two Track**

## With Cill






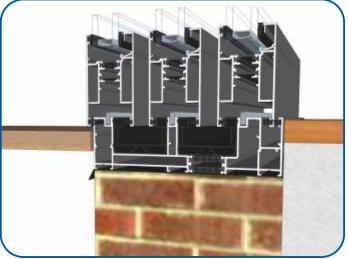


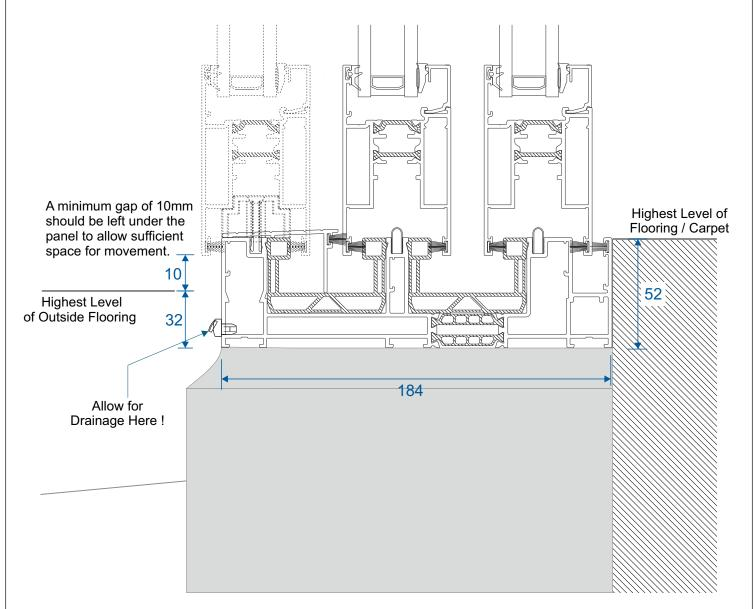


## **Three Track**

## No Cill

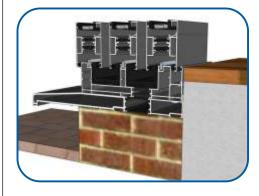








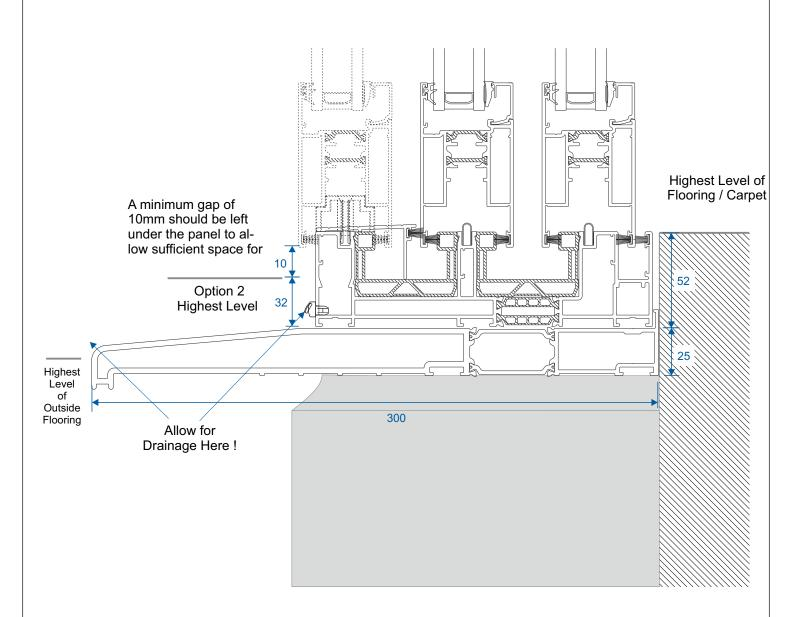
## **Three Track**

## With Cill



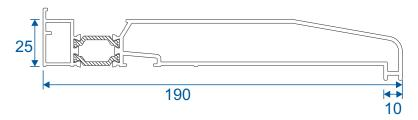




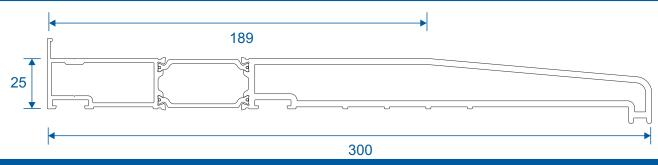


# **Cill Options & Drainage**

## ETC458 - 190mm Cill For Two Track VG511



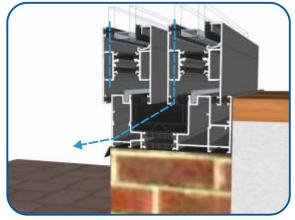
#### ETC478 - 300mm Cill For Three Track VG513



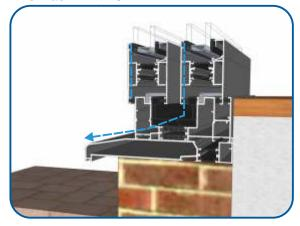
#### Drainage

When installing a patio, drainage paths for the threshold need to be taken into consideration. Please discuss drainage with the installer, homeowner and installer of external flooring. The images below depict an example of each threshold and its drainage path.

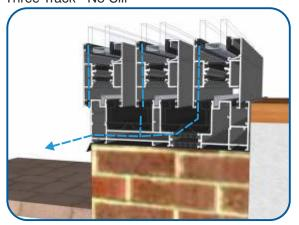
Two Track - No Cill



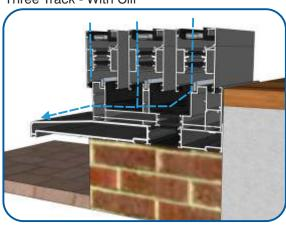
Two Track - With Cill



Three Track - No Cill



Three Track - With Cill



Duration Windows
Thames Development
Charfleets Road
Canvey Island
Essex. SS8 0PQ

sales@duration.co.uk www.duration.co.uk

**Head Office** 01268 681612 **Showroom** 01268 695100